

Steamboat Resort Sign Program March 09, 2025

1. Preface

A. The Steamboat Resort Sign Program (Program) was prepared in coordination with the City of Steamboat Springs Planning & Community Development.

2. On Snow Signage

Any "on snow" signage will be considered interior signage based on definitions as indicated in the Community Development Code. "On snow" is classified as any area past the promenade that is primarily used for recreational purposes.

12

13



MASTER SIGN PLAN

SSUE DATE: 03/19/2025

AWN: CA

MASTER SIGN PLAN OVERALL SITE PLAN STEAMBOAT SQUARE





MASTER SIGN PLAN

MASTER SIGN PLAN TRANSIT CENTER SITE PLAN



4

6

10

11

12

13



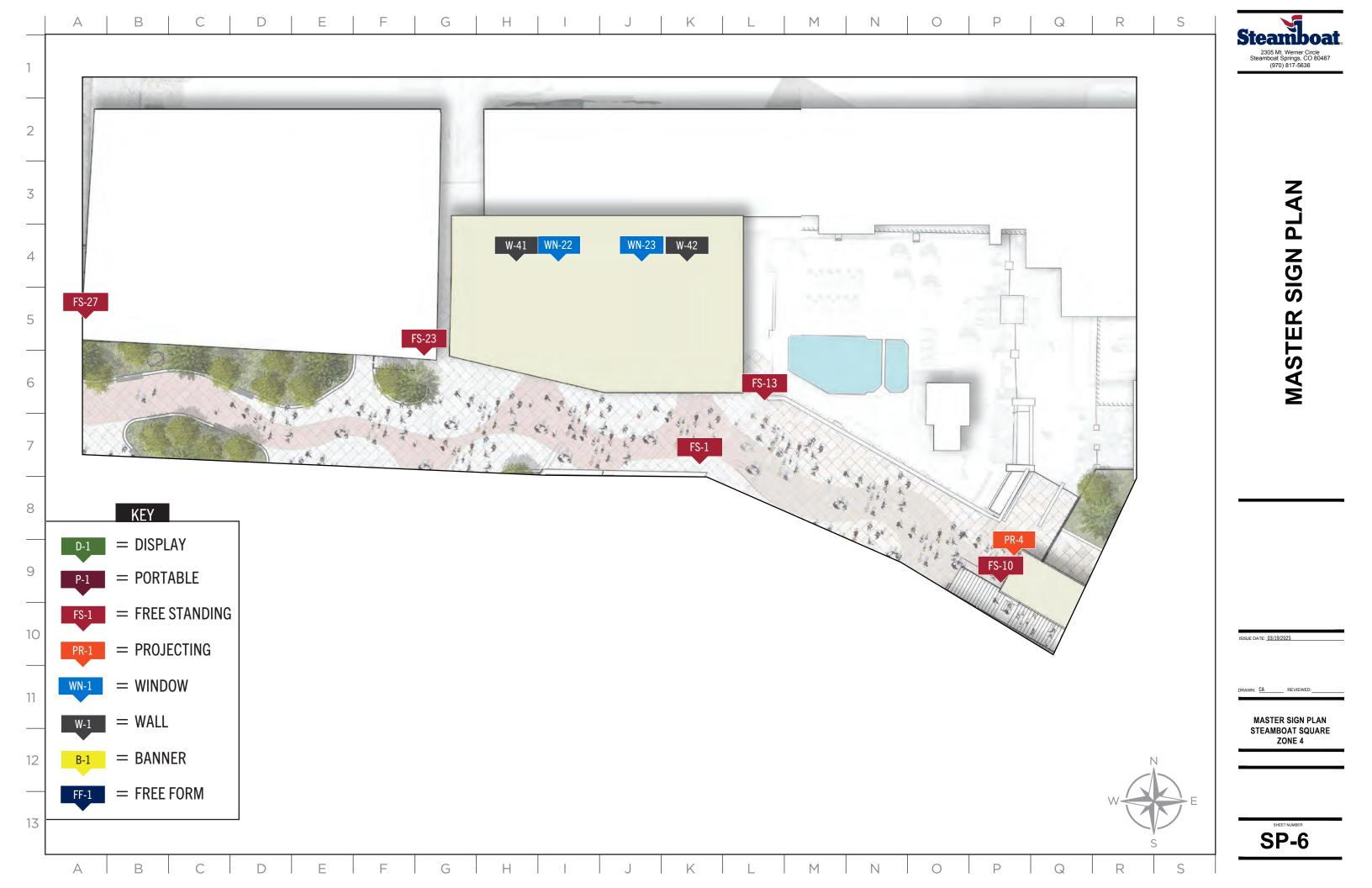
MASTER SIGN PLAN

SUE DATE: 03/19/2025

WN: CA REVIEWED:

MASTER SIGN PLAN STEAMBOAT SQUARE ZONE 2





4

5

6

10

11

12

13



MASTER SIGN PLAN

ISSUE DATE: 03/19/2025

AWN: CA REVIEWED:

MASTER SIGN PLAN TORIAN SITE PLAN



9

11



MASTER SIGN PLAN

MASTER SIGN PLAN SKI VILLAGE & GRAND PARKING STRUCTURE SITE MAP

G

3

4

5

6

8

9

10

11

12

13



S

Q

MASTER SIGN PLAN

MASTER SIGN PLAN MEADOWS PARKING SITE PLAN

SP-9

S





MASTER SIGN PLAN FUTURE SIGN PLACEMENT

MASTER SIGN PLAN

SP-11

FUTURE SIGN PLACEMENTS

KEY

= DISPLAY

= PORTABLE

= FREE STANDING

= PROJECTING

= WINDOW

= WALL

= BANNER

= FREE FORM

10

12

13

13



MASTER SIGN PLAN

SUE DATE: 03/19/2025

WN: CA REVIEWED:____

MASTER SIGN PLAN FUTURE SIGN PLACEMENT



11

12

13

MASTER SIGN PLAN

MASTER SIGN PLAN SPECIFICATION DRAWINGS

11

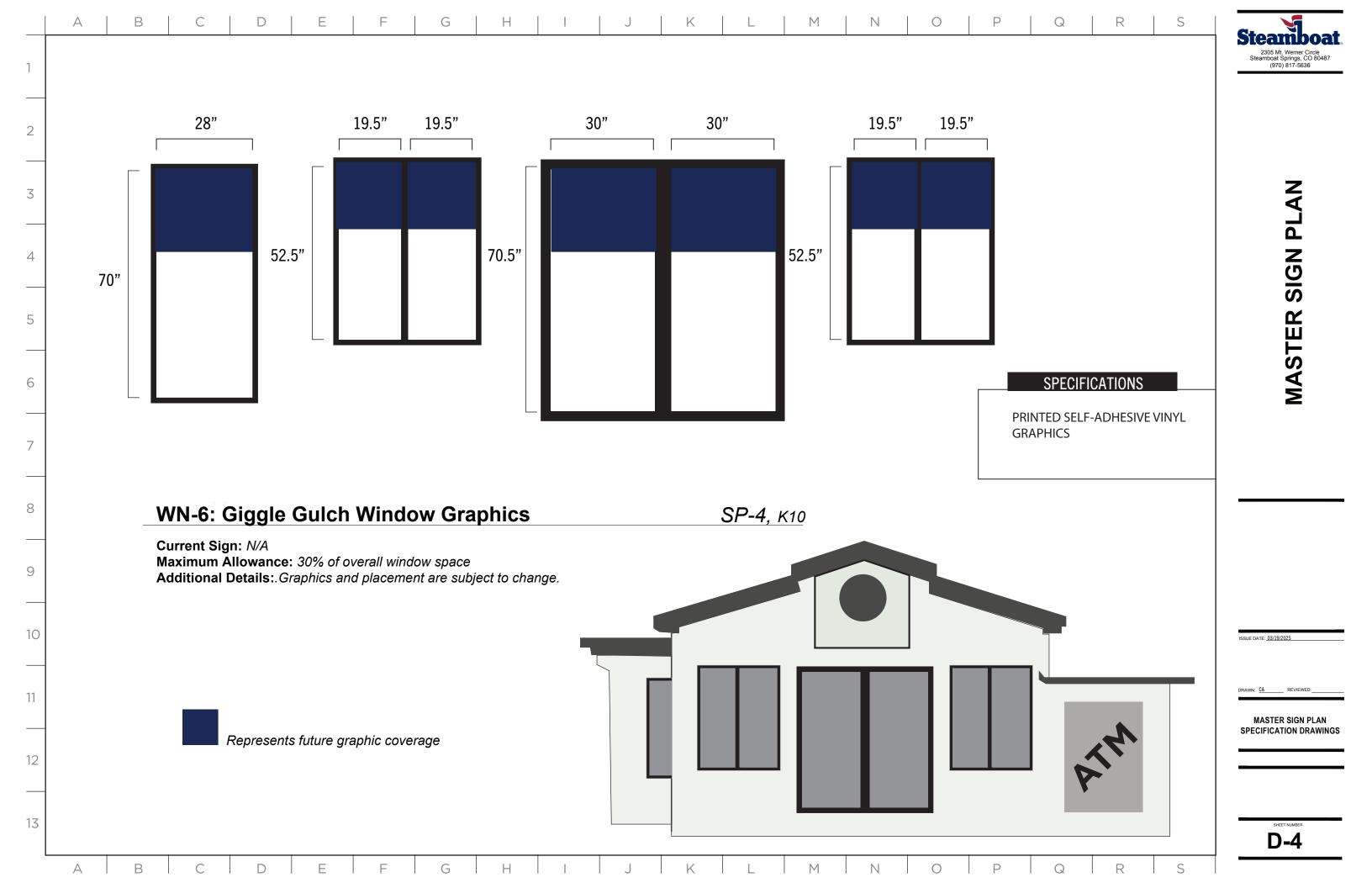
13

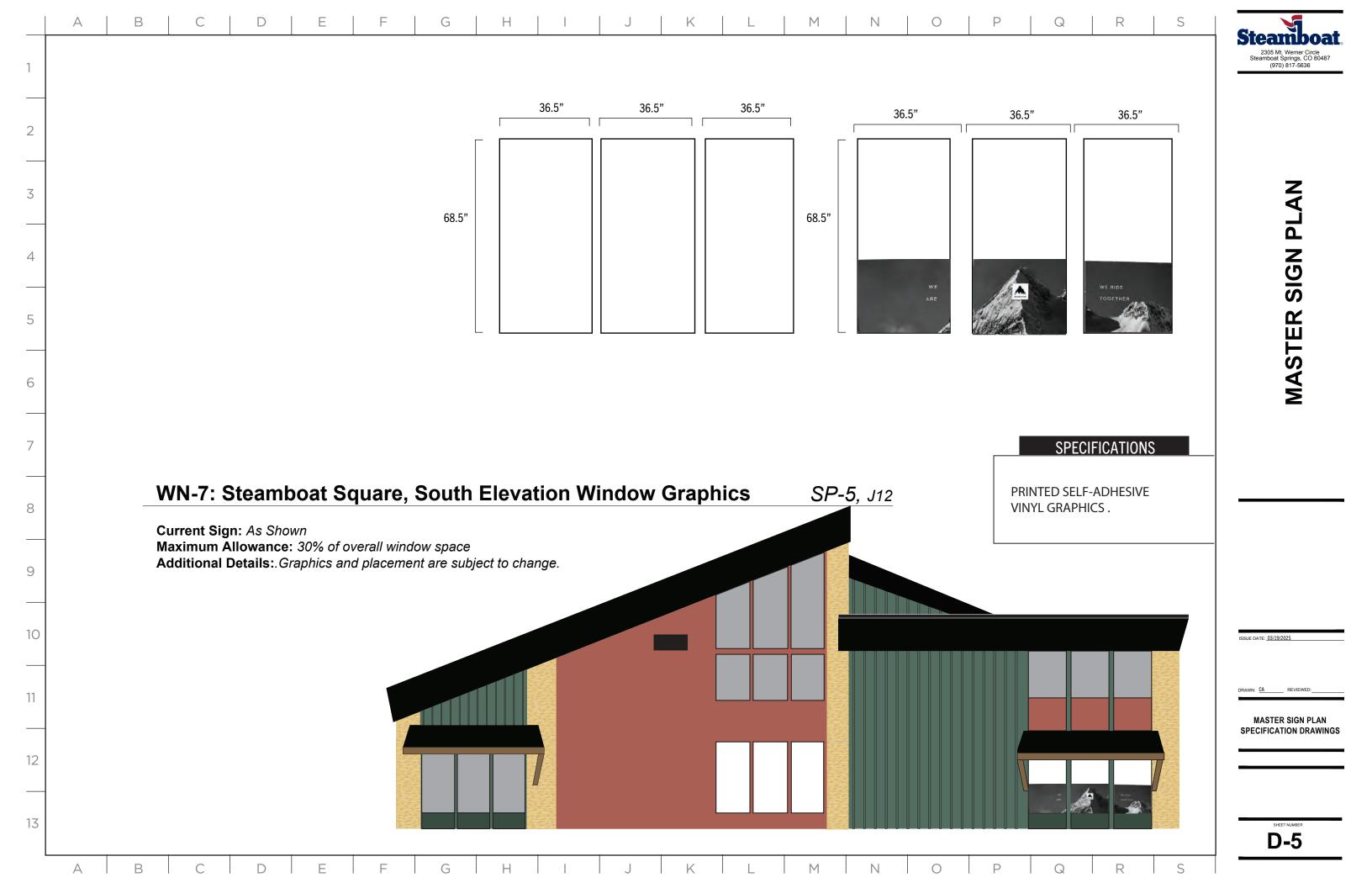
MASTER SIGN PLAN



MASTER SIGN PLAN

MASTER SIGN PLAN **SPECIFICATION DRAWINGS**





12

13

Steamboat

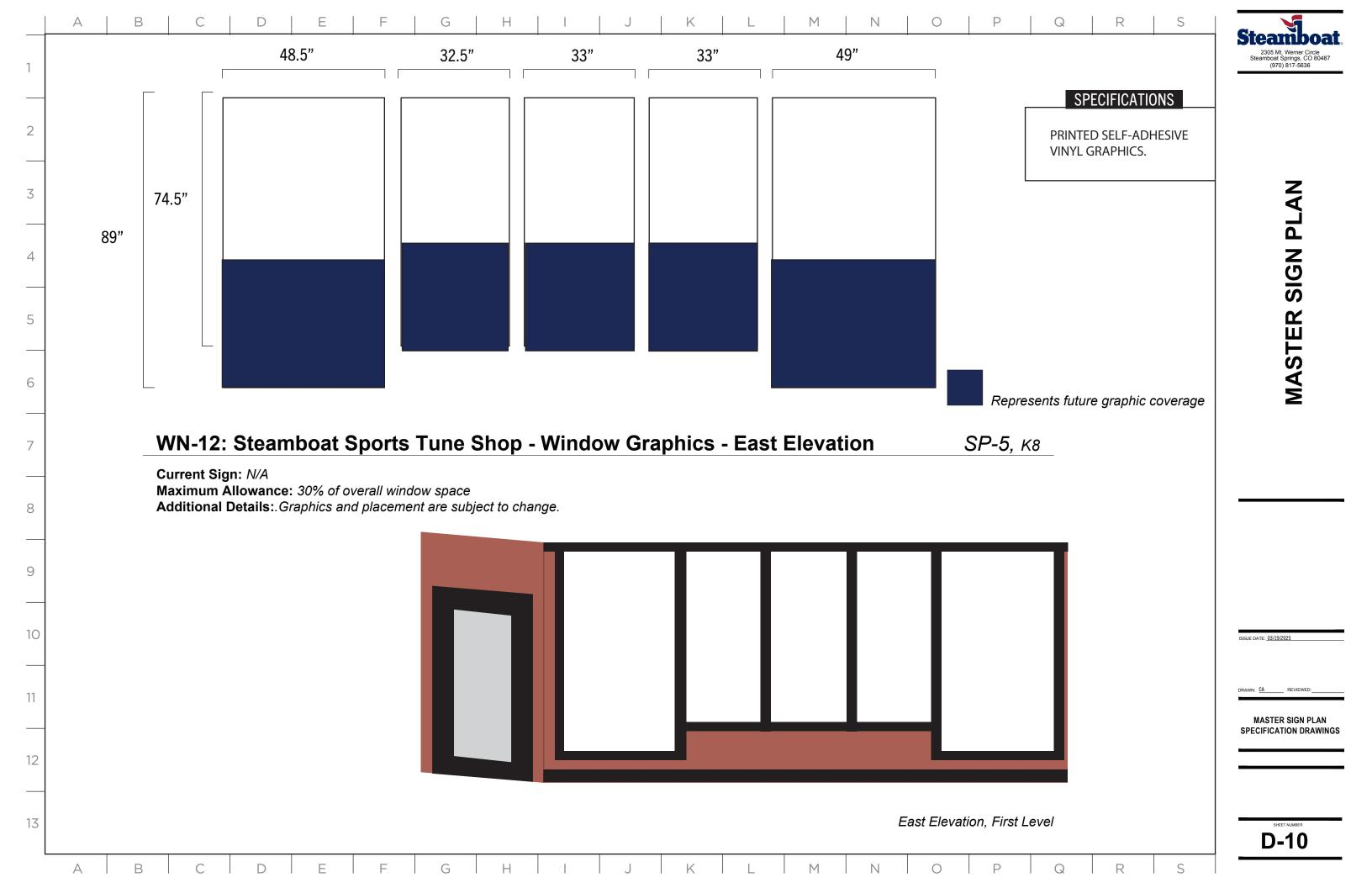
2305 Mt. Werner Circle
Steamboat Springs, CO 80487
(970) 817-5636

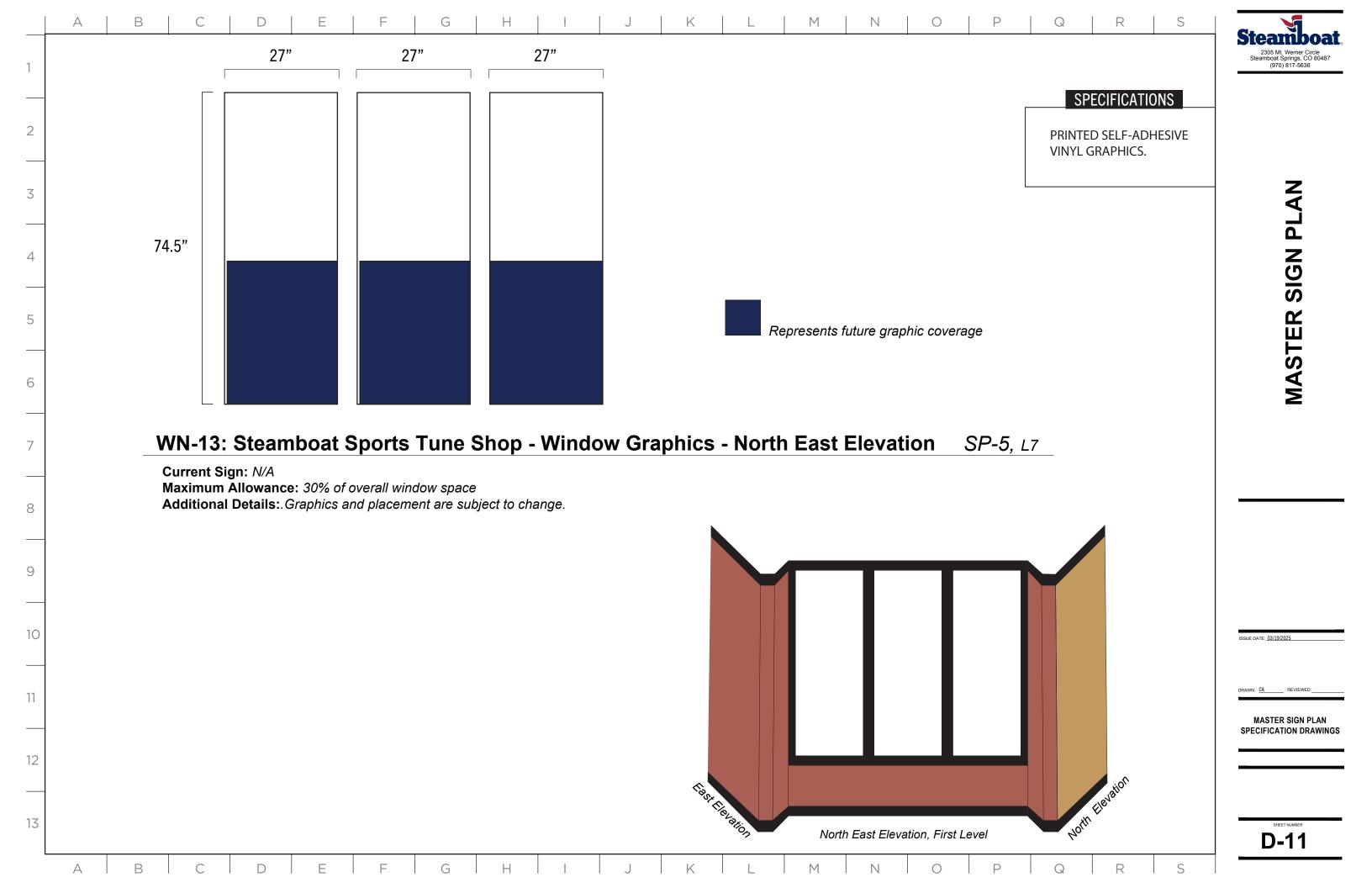
MASTER SIGN PLAN

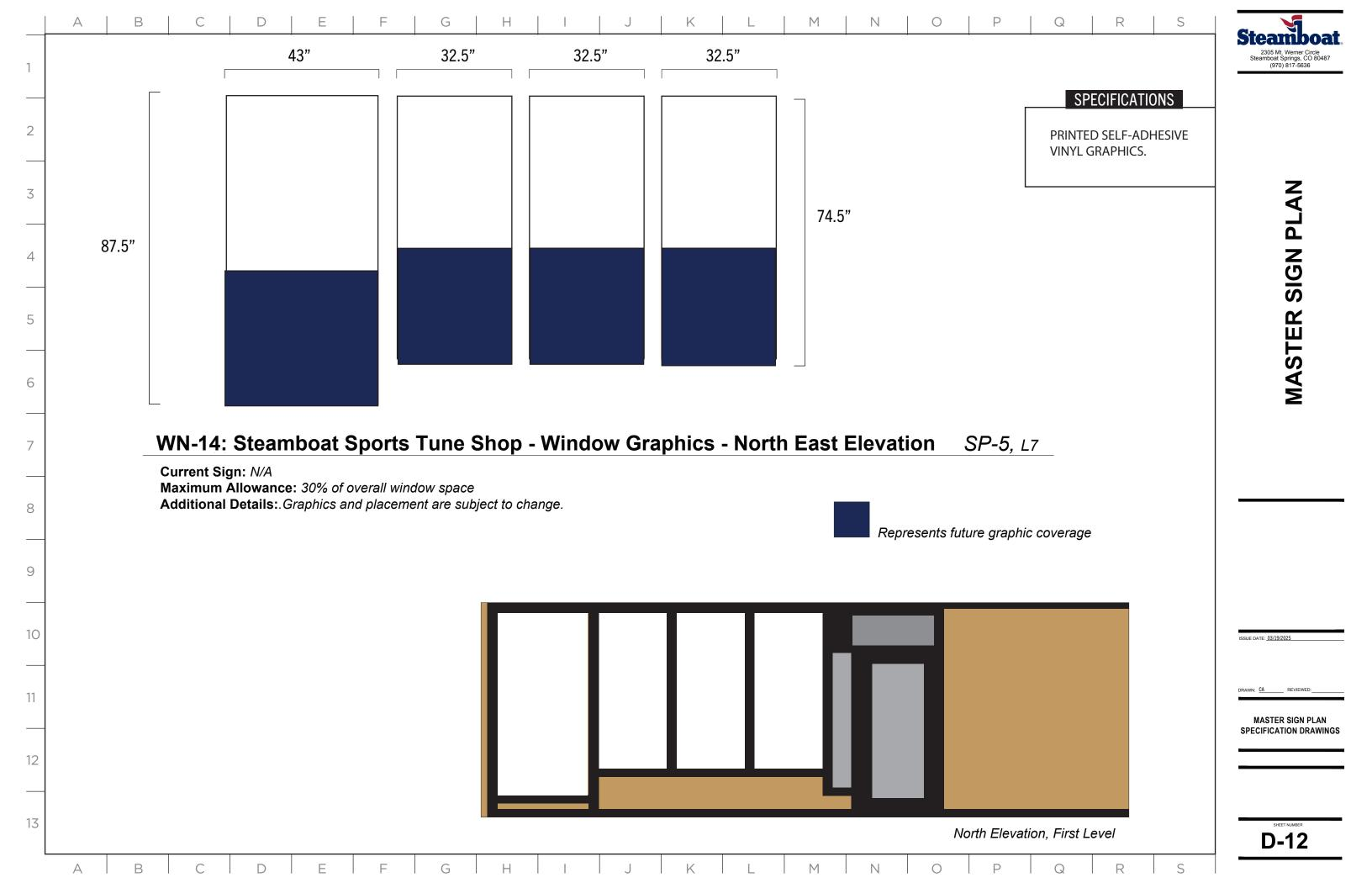
ISSUE DATE: 03/19/2025

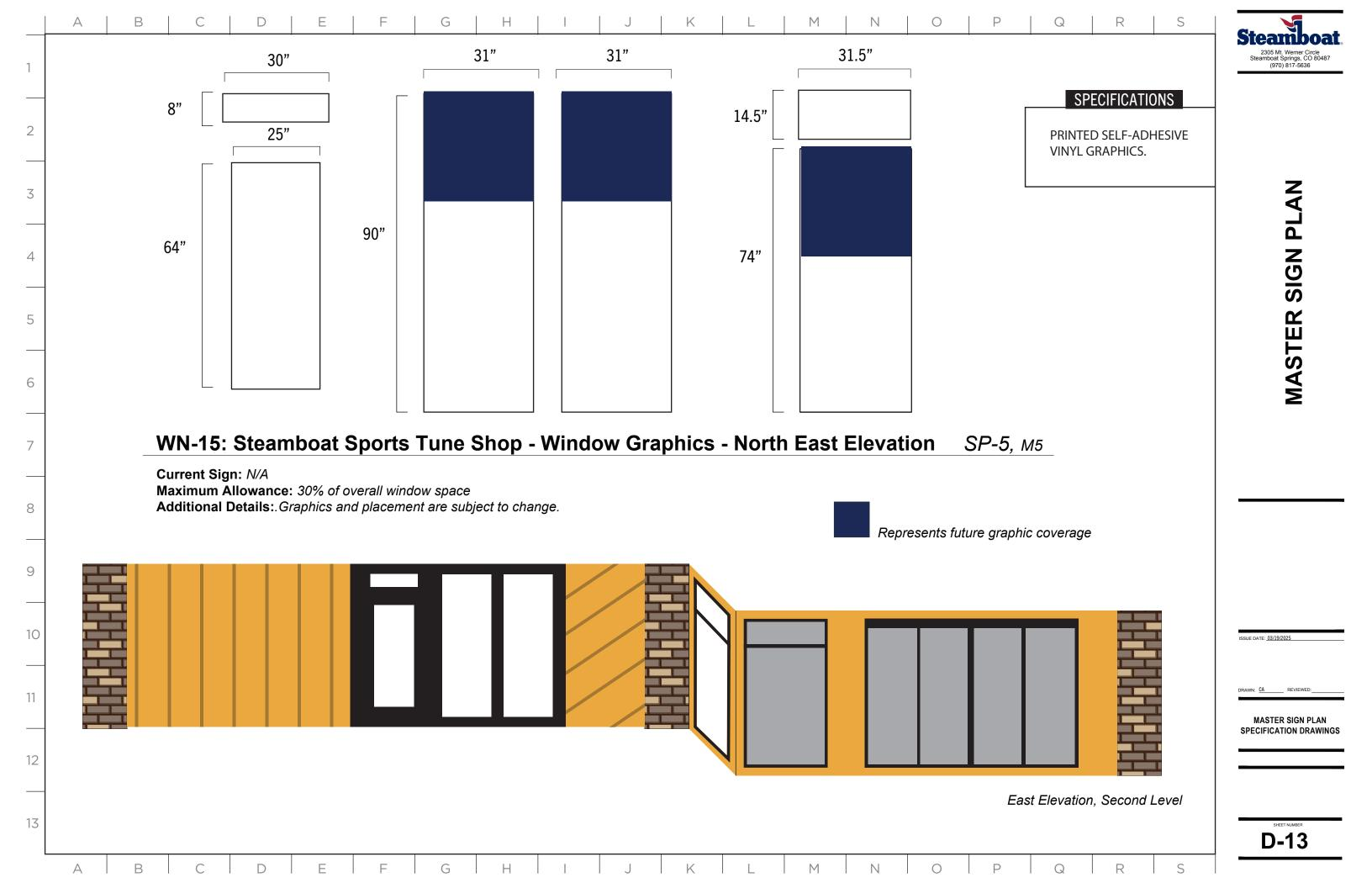
DRAWN: CA REVIEWED:

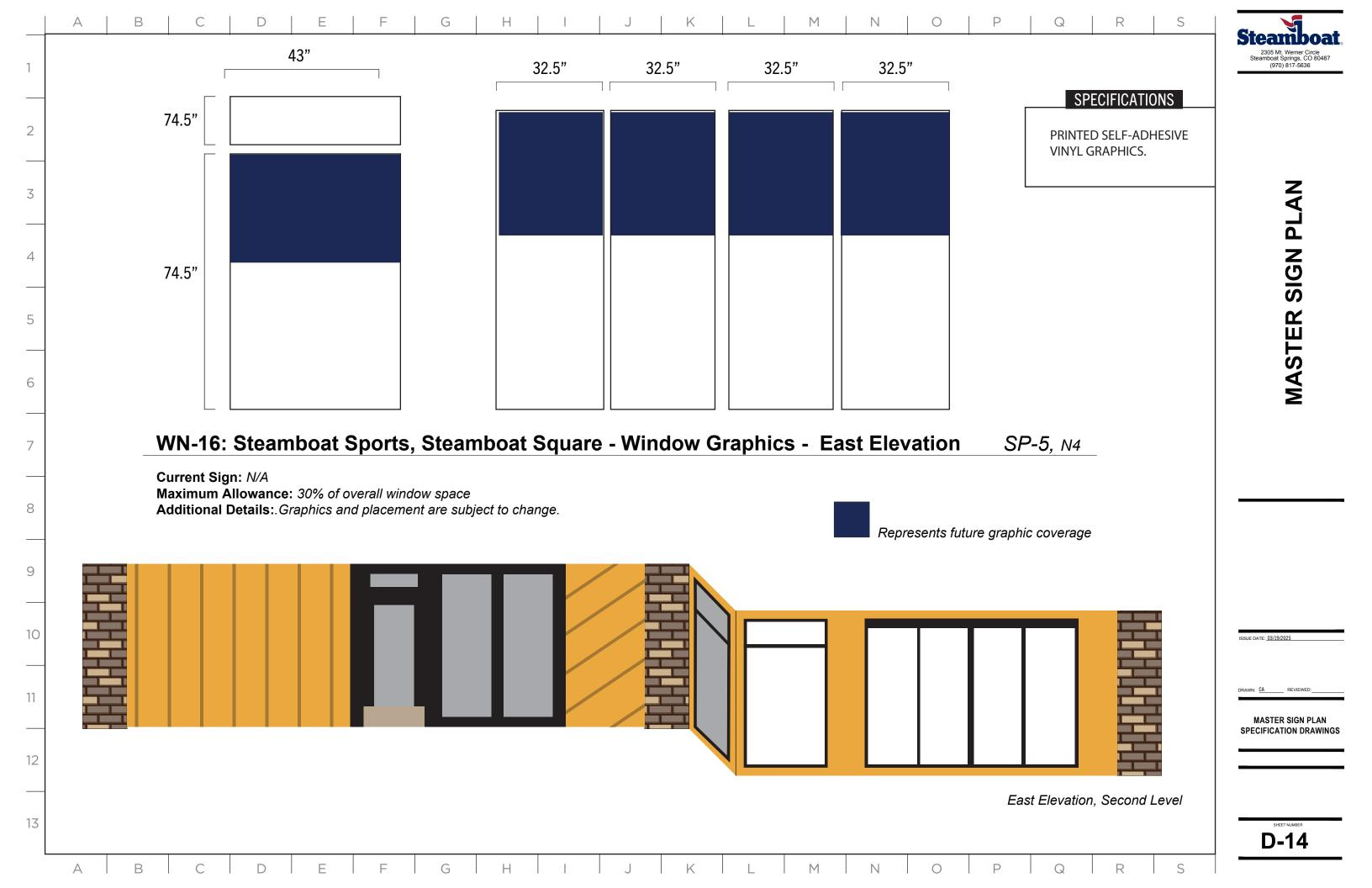
MASTER SIGN PLAN SPECIFICATION DRAWINGS

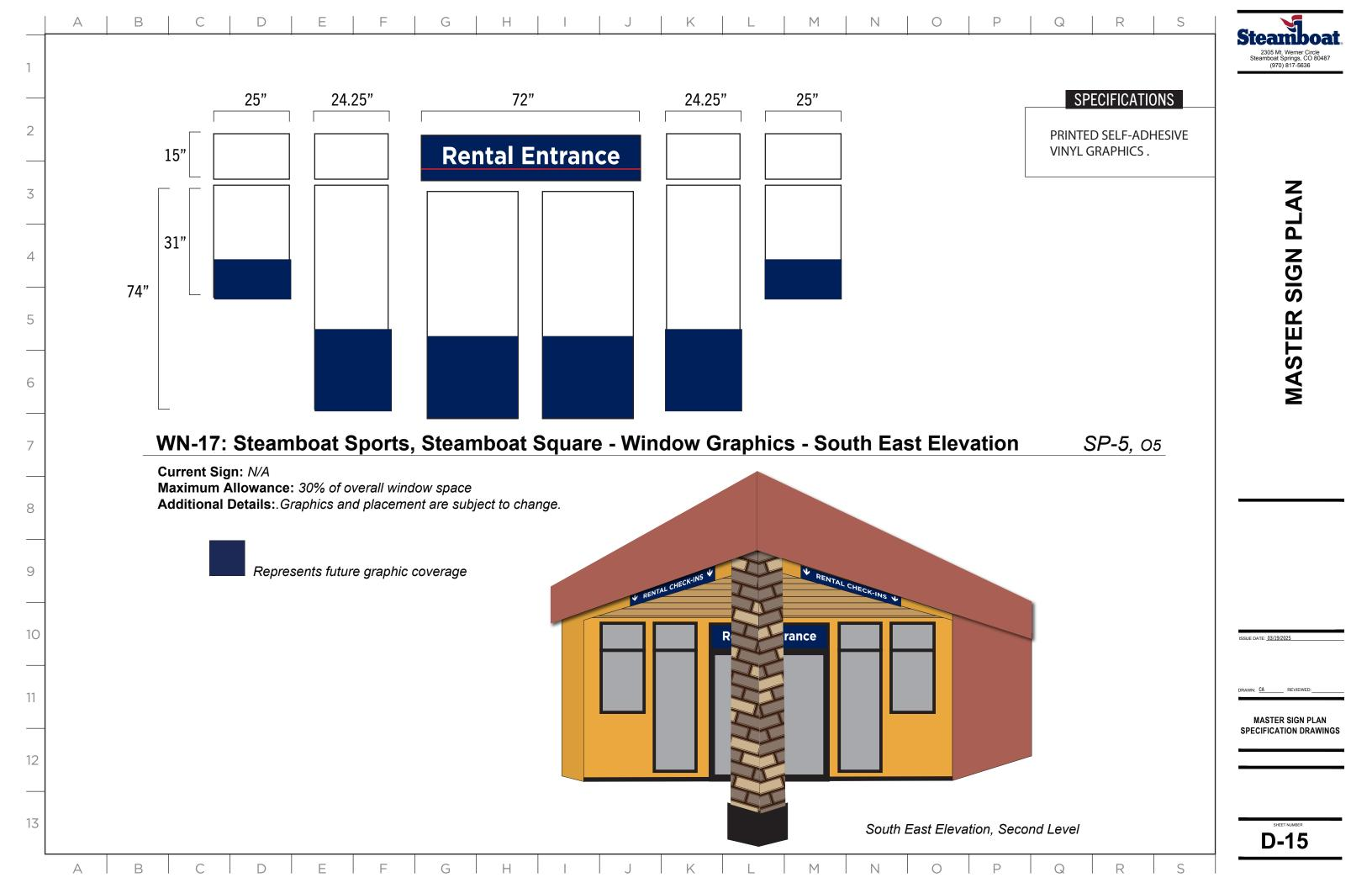














MASTER SIGN PLAN

MASTER SIGN PLAN **SPECIFICATION DRAWINGS**







38.5" 38.5" 38.5"

17.75"

63"



SPECIFICATIONS

PRINTED SELF-ADHESIVE **VINYL GRAPHICS**

*WN-24: Steamboat Sports Sheraton Window Graphics - East Elevation SP-4, Q2

Current Signs: As Shown

Maximum Allowance: 100% of overall window space

Additional Details: Design and placement are subject to change.



*Incresased allowance approved through Major Adjustment. 2 total window banks may be covered 100% Remaining window banks must remain open.

D-22

MASTER SIGN PLAN SPECIFICATION DRAWINGS

MASTER SIGN PLAN

17.75"

63"

10

12


13











SPECIFICATIONS

PRINTED, SELF-ADHESIVE, VINYL GRAPHICS.

*WN-25: Steamboat Sports Sheraton Window Graphics - East Elevation SP-4, Q2

Current Signs: As Shown

Maximum Allowance: 100% of overall window space

Additional Details: Design and placement are subject to change.




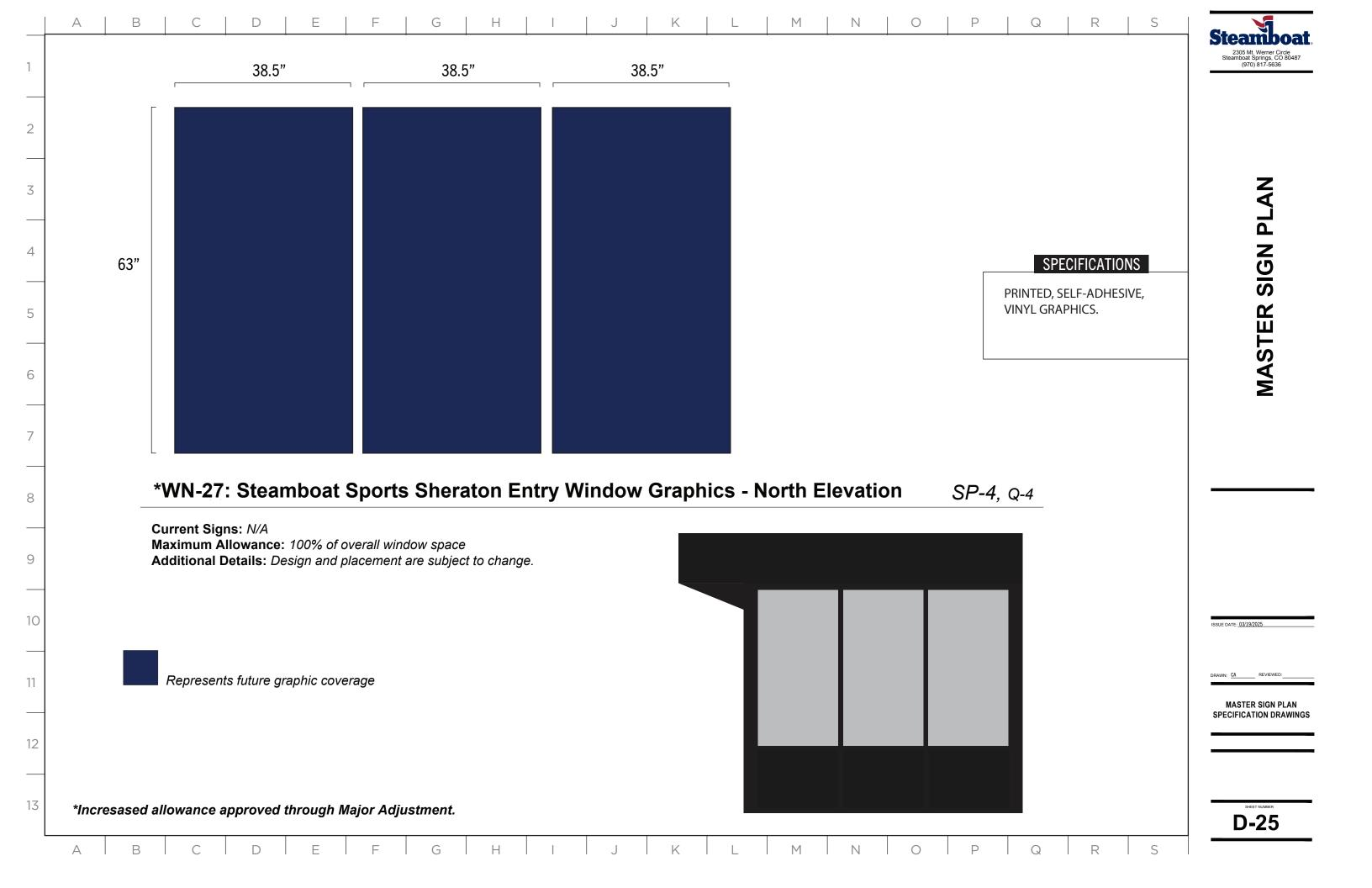
*Incresased allowance approved through Major Adjustment. 2 total window banks may be covered 100% Remaining window banks must remain open.


East Elevation


D-23

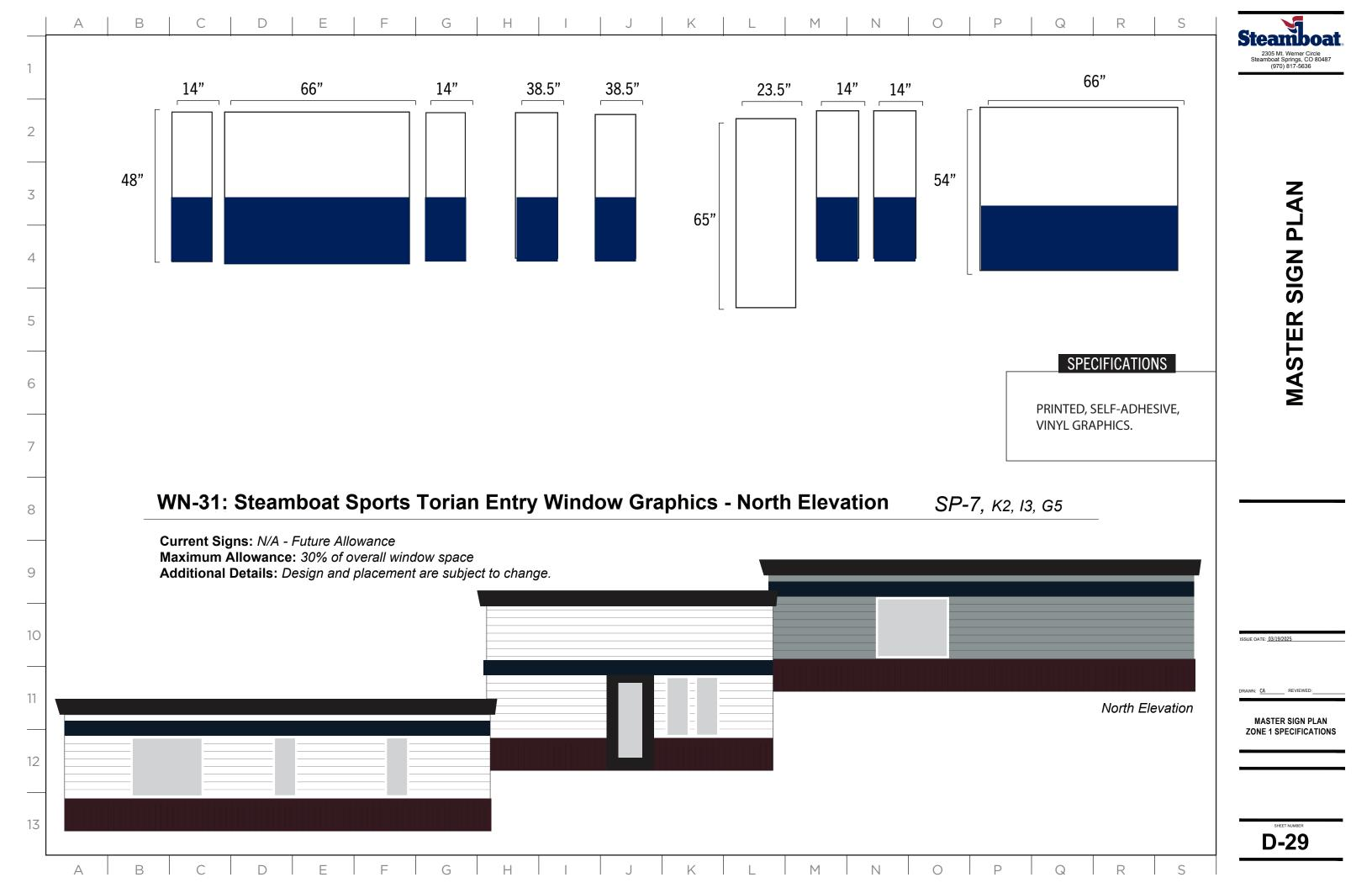
MASTER SIGN PLAN SPECIFICAION DRAWINGS

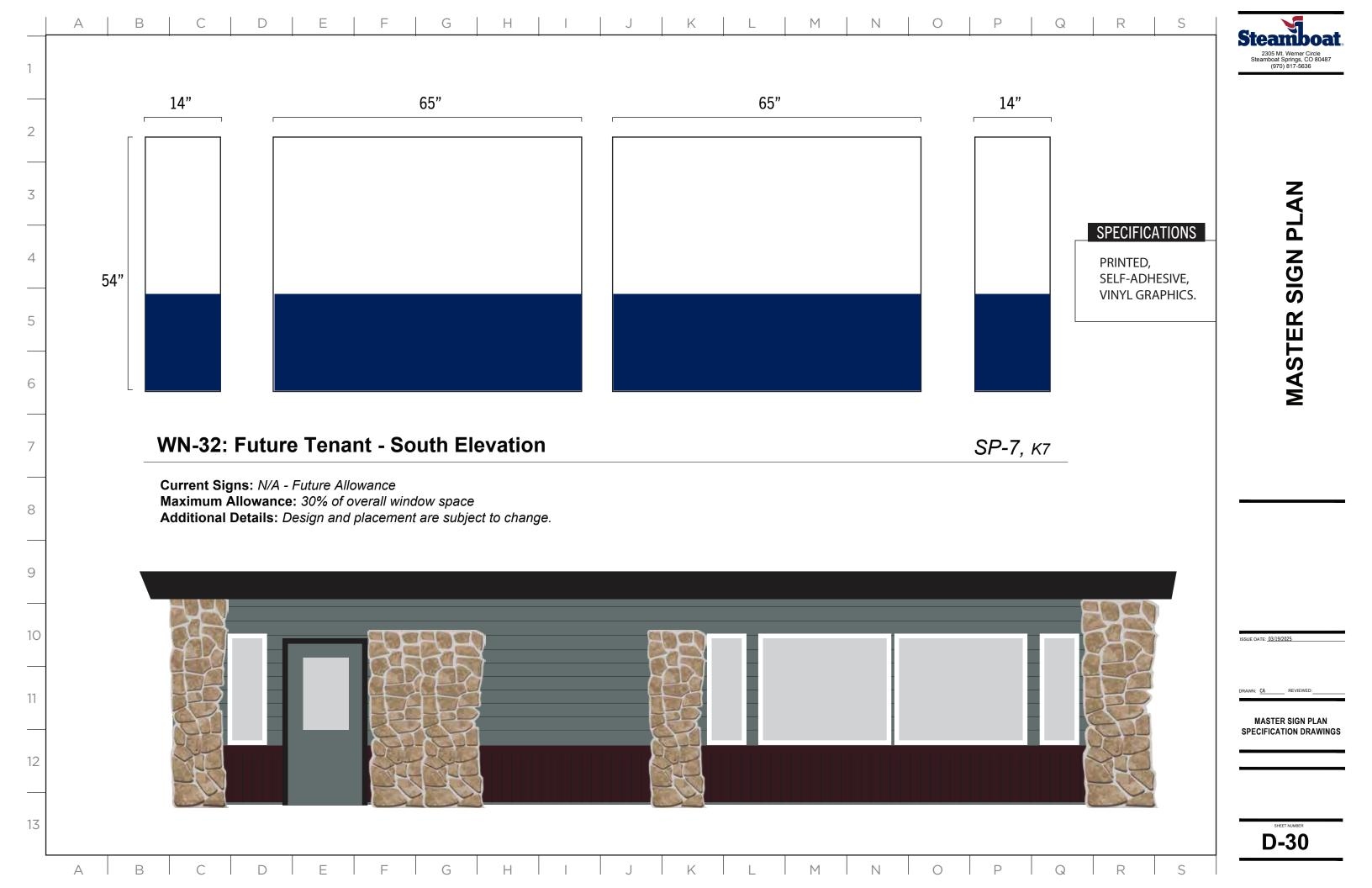


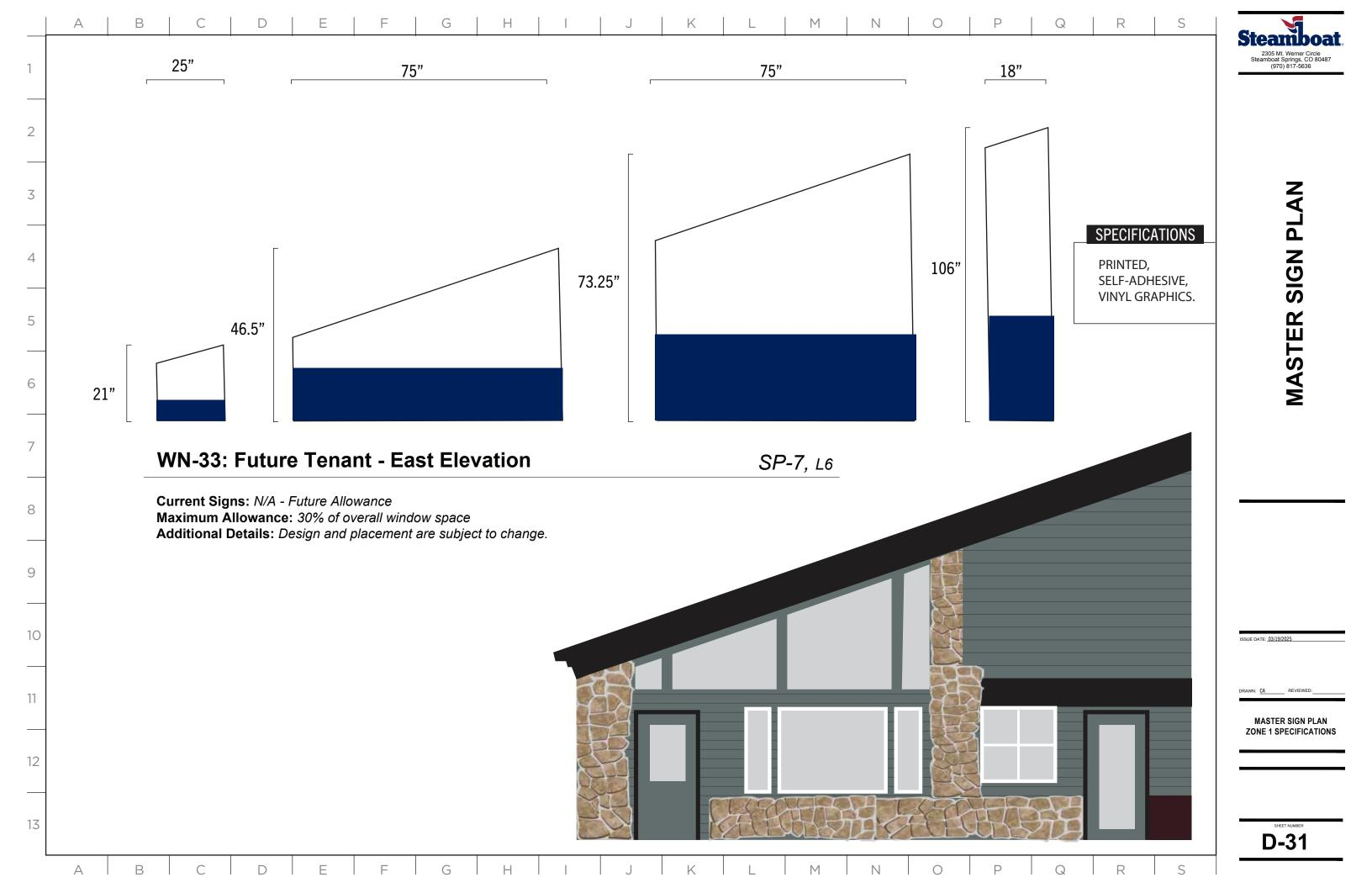


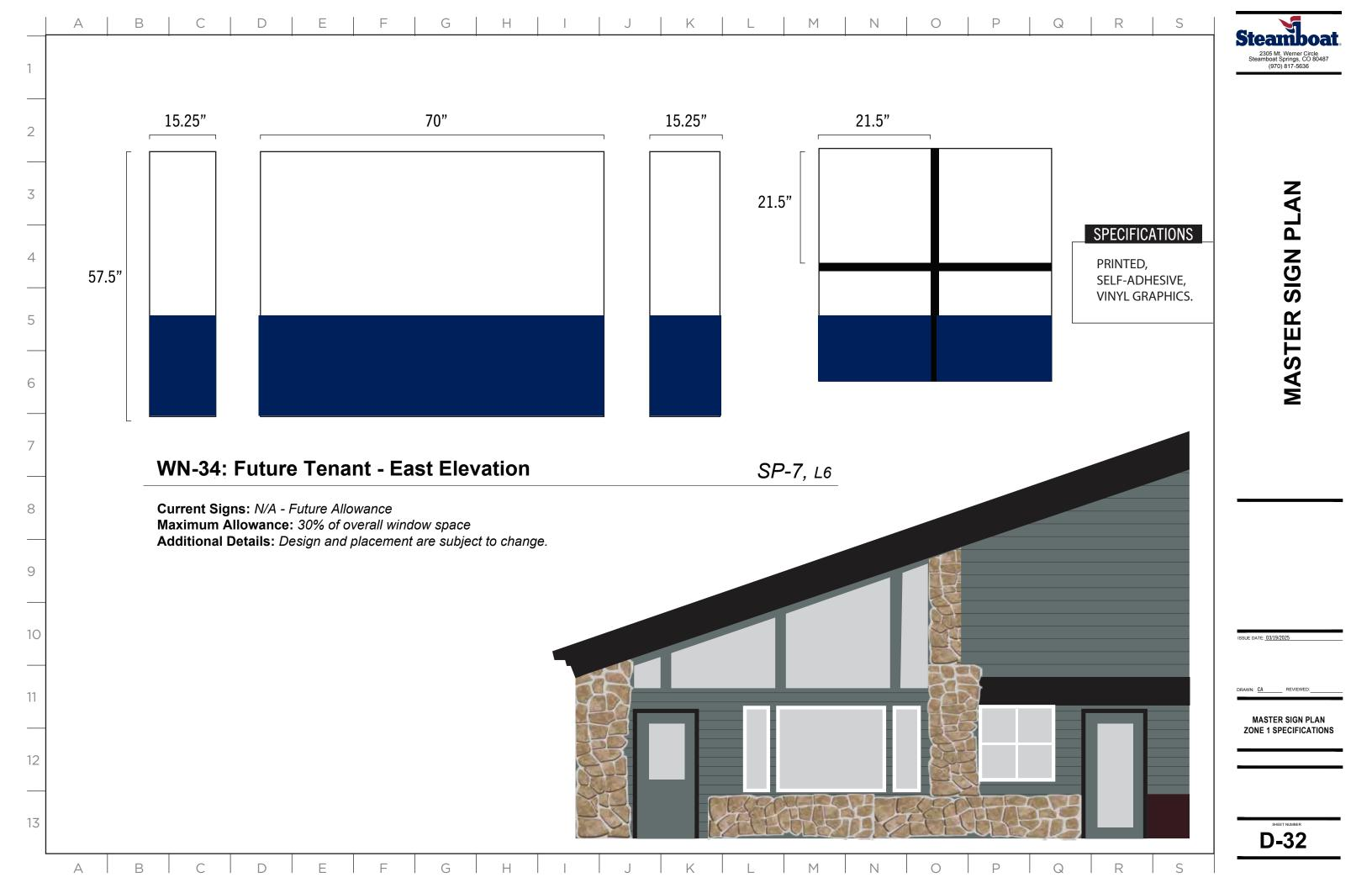


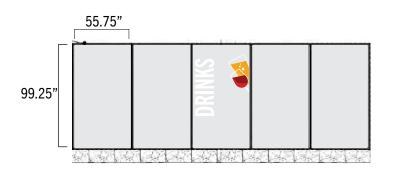


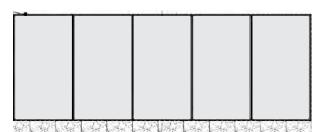






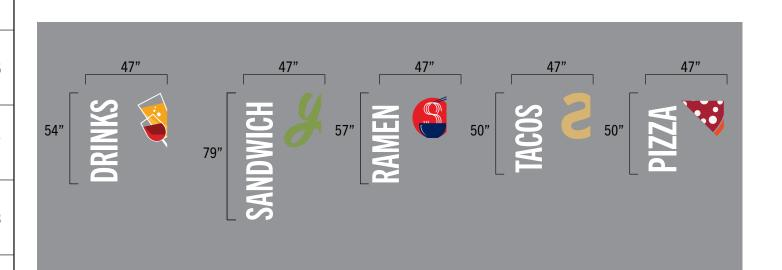














WN-37: The Range - Window Graphics - North Elevation - L1 SP-4, M12

Current Signs: As shown

13

Maximum Allowance: 20% of overall window space

Additional Details: Design and placement are subject to change.

SPECIFICATIONS

PRINTED SELF-ADHESIVE VINYL GRAPHICS.

DRAWN: CA REVIEWED:

MASTER SIGN PLAN SPECIFICATION DRAWINGS





Code Comparison - Max. Sign Area

Linear Feet Sign Code Allowance Allowance

Primary 90 40 75

Secondary 25 5 6

URGENT CARE SKI PATROL RESTROOMS N GRAND SKI S LOCKERS

W-1 through W-6: Creekside Wall Signs (Primary) SP-4, Q13 through R10

Current Sign: As Shown

16"

16"

13

Maximum Allowance: 60 ft² total.

Additional Details: Can be divided by individual uses as shown. Maximum number depends on number of services residing within building. Graphics

and placement subject to change.







W-7: Creekside Wall Sign (Secondary)

SP-4, Q11

Current Sign: As Shown **Maximum Allowance:** 10 ft² total.

Additional Details:

ISSUE DATE: 03/19/2025

RAWN: CA REVIEWED:

MASTER SIGN PLAN SPECIFICATION DRAWINGS

172"



SPECIFICATIONS

3" DEEP ALUMINUM CONSTRUCTED REVERSE-PAN CHANNEL LETTERS AND LOGO, PAINTED FAUX FINISH WITH TEXTURE. LETTER BACKS TO BE CLEAR .150" POLYCARBONATE AND HALO-LIT ILLUMINATED WITH 5000K WHITE LED'S.

LETTERS AND LOGO MOUNTED WITH 1.5" PROJECTION FROM WALL

Code Comparison - Max. Sign Area				
	Linear Feet	Sign Code	Master Plan	
	Linearrect	Allowance	Allowance	
Primary 1	175	40	75	
Secondary 1	90	15	25	

THE RANGE

NIGHTTIME ILLUMINATION RENDERING

W-8: The Range Building Sign - East Elevation (Primary 1) SP-3, H4

Current Sign: As shown

61"

10

13

Maximum Allowance: See code comparison

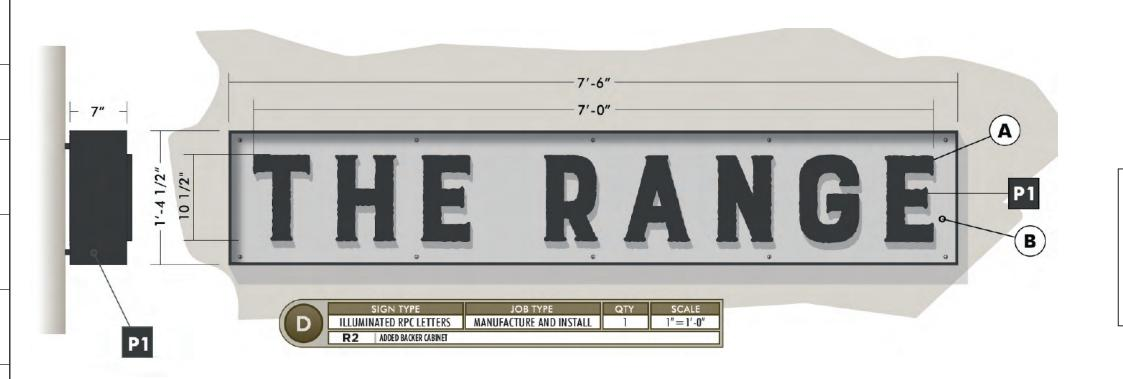
Additional Details: Graphics and placement are subject to change.



Represents scale of maximum sign area - Primary 1



MASTER SIGN PLAN SPECIFICATION DRAWINGS



SPECIFICATIONS

3" DEEP ALUMINUM CONSTRUCTED REVERSE-PAN CHANNEL LETTERS, NON-ILLUMINATED

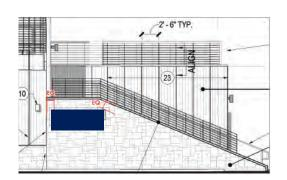
LETTERS MOUNTED WITH 1.5" PROJECTION FROM WALL

W-9: The Range Building Sign - South Elevation (Secondary 2) SP-3, M7

Current Sign: As shown

Maximum Allowance: See code comparison

Additional Details: Graphics and placement are subject to change.

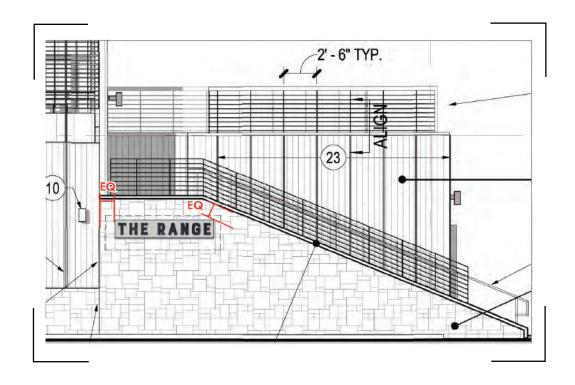


10

13

Represents scale of maximum sign area - Secondary 2

Code Comparison - Max. Sign Area				
	Linear Feet	Sign Code Allowance	Master Plan Allowance	
Primary 2	175	40	55	
Secondary 2	90	15	15	



MASTER SIGN PLAN SPECIFICATION DRAWINGS

Steamboat

2305 Mt. Werner Circle
Steamboat Springs, CO 80487
(970) 817-5636

MASTER SIGN PLAN

SPECIFICATIONS

3" DEEP ALUMINUM CONSTRUCTED REVERSE-PAN CHANNEL LETTERS, NON-ILLUMINATED

LETTERS MOUNTED WITH 1.5"
PROJECTION FROM WALL

168"

THE RANGE

W-10: The Range Building Sign - North Elevation (Secondary 1) SP-3, N5

Current Sign: As shown

Maximum Allowance: See code comparison

Additional Details: Graphics and placement are subject to change.



10

11

12

13

Represents scale of maximum sign area - Secondary 1

Code Comparison - Max. Sign Area				
	Linear Feet	Sign Code Allowance	Master Plan Allowance	
Primary 1	175	40	75	
Secondary 1	90	15	25	



ISSUE DATE: 03/19/2025

DRAWN: CA REVIEWED:

MASTER SIGN PLAN SPECIFICATION DRAWINGS

SHEET NUMBER

144"

THE RANGE

SPECIFICATIONS

3" DEEP ALUMINUM CONSTRUCTED REVERSE-PAN CHANNEL LETTERS, NON-ILLUMINATED

LETTERS MOUNTED WITH 1.5" PROJECTION FROM WALL

W-11: The Range Building Sign - East Elevation (Primary 2)

Current Sign: As shown

53.25"

10

11

12

13

Maximum Allowance: See code comparison

Additional Details: Graphics and placement are subject to change.



Represents scale of maximum sign area - Primary 2

Code Comparison - Max. Sign Area				
	Linear Feet	Sign Code	Master Plan	
		Allowance	Allowance	
Primary 2	175	40	55	
Secondary 2	90	15	15	



MASTER SIGN PLAN SPECIFICATION DRAWINGS



31"

G

31"

SPECIFICATIONS

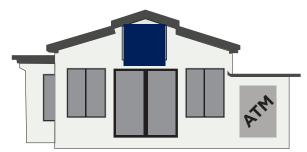
2" Deep Aluminum Cabinet with vinyl graphics.

W-12: Giggle Gulch Wall Sign (Primary)

Current Sign: As Shown

Maximum Allowance: See code comparison

Additional Details: Design and placement are subject to change.



10

11

12

13

Represents scale of maximum sign area - Primary

Code Comparison - Max. Sign Area				
	Linear Feet	Sign Code Allowance	Master Plan Allowance	
Primary	25	25	15	
Secondary	10	2	0	

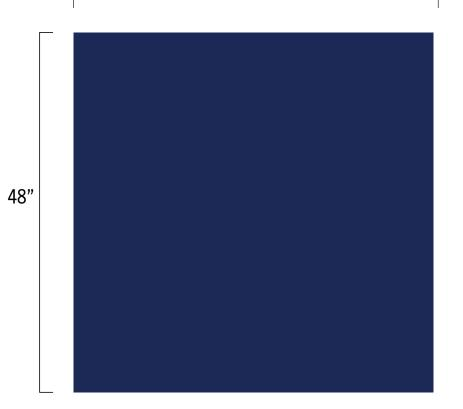


MASTER SIGN PLAN SPECIFICATION DRAWINGS





48"



SPECIFICATIONS

Future allowance - Any future designs shall meet all standards mentioned in section 508 of the Steamboat Springs City Sign Code.

W-13: Burton, South Elevation Wall Sign (Secondary)

Current Sign: N/A - Future Sign Allowance Maximum Allowance: See code comparison

Additional Details: Design and placement are subject to change. Illumination possible



SP-5, K12

Represents scale of maximum sign area - Secondary

Code Companson - Max. Sign Area				
Linear Feet	Sign Code	Master Pla		
Linearrect	A II	A 11		

	Linear Feet	Allowance	Allowance
Primary	65	40	40
Secondary	35	7	16

10

11

12

13

MASTER SIGN PLAN SPECIFICATION DRAWINGS

6

10

11

12

13

SPECIFICATIONS

PRINTED VINYL GRAPHICS ON 6MM ALUMINUM COMPOSITE.

SIGN FLUSH MOUNTED TO BUILDING WITH MECHANICAL FASTENERS

REPAIR
IN STEAMBOAT SQUARE

Primary

48"

TUNE & X REPAIR
IN STEAMBOAT SQUARE

Secondary

16.25"

W-15 & 16: Steamboat Sports Tune Shop - Wall Signs (Primary & Secondary)

SP-5, L8, L10

Current Signs: As Shown

18"

10

11

12

13

Maximum Allowance: See code comparison
Additional Details: Design and placement are subject to change.



Represents scale of maximum sign area - Primary & Secondary

Code	e Compariso		

code companisor			/ 11 C G	
		Linear Feet	Sign Code	Master Plan
			Allowance	Allowance
	Primary	50	40	12
	Secondary	25	5	5



ISSUE DATE: 03/19/2025

AWN: CA REVIEWED:____

MASTER SIGN PLAN SPECIFICATION DRAWINGS

D-44

B C D E F G H I J K L M N O P Q R

Tuning Entrance

SPECIFICATIONS

PRINTED SELF-ADHESIVE **VINYL GRAPHICS MOUNTED** ON 3MM ALUMINUM COMPOSITE.

SIGN IS FLUSH MOUNTED TO EXTERIOR WALL THROUGH THE USE OF MECHANICAL FASTENERS.

W-17: Steamboat Sports, Steamboat Square - Wall Sign - East Elevation (Secondary) SP-5, N5

Current Sign: As Shown

10

11

12

Primary

Secondary

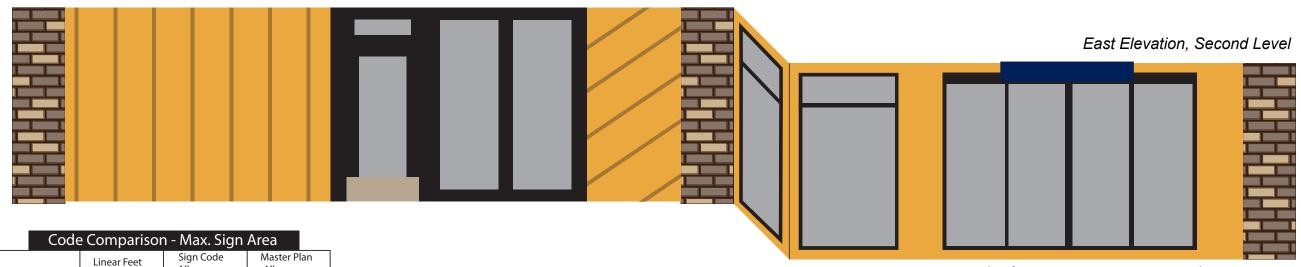
12"

Maximum Allowance: See code comparison

40

20

Additional Details: Design and placement are subject to change.



Represents scale of maximum sign area - Secondary

D-45

MASTER SIGN PLAN SPECIFICATION DRAWINGS

84"

STEAMBOAT 21" SPORIS

SPECIFICATIONS

PRINTED SELF-ADHESIVE VINYL GRAPHICS MOUNTED ON 3MM ALUMINUM COMPOSITE.

SIGN IS FLUSH MOUNTED TO EXTERIOR WALL THROUGH THE USE OF MECHANICAL FASTENERS.

W-18: Steamboat Sports, Steamboat Square - Wall Sign - East Elevation (Primary) SP-5, N5

Current Sign: As Shown

Maximum Allowance: See code comparison

Additional Details: Design and placement are subject to change.



Represents scale of maximum sign area - Primary

10

11

13

Code Comparison - Max. Sign Area				
	Linear Feet	Sign Code Allowance	Master Plan Allowance	
Primary	40	40	20	
Secondary	15	3	5	



MASTER SIGN PLAN SPECIFICATION DRAWINGS

55"

RENTAL CHECK-INS V

SPECIFICATIONS

PRINTED SELF-ADHESIVE **VINYL GRAPHICS MOUNTED** ON 3MM ALUMINUM COMPOSITE.

SIGN IS FLUSH MOUNTED TO EXTERIOR WALL THROUGH THE USE OF MECHANICAL FASTENERS.

W-19 & 20: Steamboat Sports, Steamboat Square - Wall Signs - South East Elevation (Secondary) SP-5, N5

Current Sign: As Shown

Maximum Allowance: See code comparison

Additional Details: Design and placement are subject to change.



Represents scale of maximum sign area - Secondary

Code Comparison	Max. Sign Area - ft²
-----------------	----------------------

	•	_	
	Linear Feet	Sign Code	Master Plan
	Linearrect	Allowance	Allowance
Primary	40	40	40
Secondary	15	3	5

13



MASTER SIGN PLAN SPECIFICATION DRAWINGS

144"

SPECIFICATIONS

5" Deep, Non-Illumanted Pan Channel Letters.

Steamboat

*W-21 through W-24: Steamboat Square Logo Tower - Wall Signs -SP-5, N7, N6 4 Elevations

Current Signs: As Shown

Maximum Allowance: 45 ft² per sign, 4 signs maximum, 1 sign per elevation

Additional Details:

41.25"

12

13



*Incresased allowance approved through Major Adjustment.

North East Elevation

MASTER SIGN PLAN SPECIFICATION DRAWINGS

12

13

Steamboat

2305 Mt. Werner Circle
Steamboat Springs, CO 80487
(970) 817-5636

MASTER SIGN PLAN

SSUE DATE: <u>03/19/2025</u>

RAWN: CA REVIEWED:

MASTER SIGN PLAN SPECIFICATION DRAWINGS

SHEET NUMBE

72"

The Sieandoa 32"

SPECIFICAT

4X4 BEETLE KILL PINE FRAME WITH NATURAL FINISH STAIN.

MC NICHOLS PERFORATED STEEL SHEET BACKER (39% OPEN).

1.5" DIMENSIONAL ACRYLIC LOGO.


MOUNTED TO WALL USING **CONCEALED FASTENERS AND** TOGGLE ANCHOR SYSTEM.

W-26: The Steamboat Store Wall Sign - East Elevation (Primary) SP-5, 04

Current Signs: As Shown

Maximum Allowance: See code comparison

Additional Details: Design and placement are subject to change.



Represents scale of maximum sign area - Primary

Code Comparison - Max. Sign Area				
	Linear Feet	Sign Code Allowance	Master Plan Allowance	
Primary	37	37	25	
Secondary	55	11	10	



MASTER SIGN PLAN SPECIFICATION DRAWINGS

6

8

11

12

13

Steamboat

2305 Mt. Werner Circle
Steamboat Springs, CO 80487


MASTER SIGN PLAN

ISSUE DATE: 03/19/202

DRAWN: CA REVIEWED:

MASTER SIGN PLAN SPECIFICATION DRAWINGS

SHEET NUMBER



96"

STEAMBOAT SPORTS 8"

Overnight Storage



SPECIFICATIONS

PRINTED SELF-ADHESIVE VINYL GRAPHICS ON 6MM ALUMINUM COMPOSITE.

W-31: Overnight Storage Wall Sign - East Elevation (Primary)

Current Signs: As Shown

Maximum Allowance: See code comparison

Additional Details: Design and placement are subject to change.



Represents scale of maximum sign area - Primary

Code Com	parison - Ma	x. Sign Area

	Linear Feet	Sign Code	Master Plan
	Linear Feet	Allowance	Allowance
Primary	15	15	15
Secondary	30	5	5



MASTER SIGN PLAN **ZONE 1 SPECIFICATIONS**

2305 Mt. Werner Circle Steamboat Springs, CO 80487 (970) 817-5636

MASTER SIGN PLAN

84"





Represents scale of maximum sign area - Primary

Code Comparison - Max. Sign Area

	Linear Feet	Sign Code Allowance	Master Plan Allowance
Primary	86	40	20
Secondary	31	6	20

W-32: Steamboat Sports Sheraton Wall Sign - East Elevation (Primary)

Current Signs: As Shown

Maximum Allowance: See code comparison

Additional Details: Design and placement are subject to change.

SPECIFICATIONS

3" DEEP ALUMINUM CABINET WITH PUSH THROUGH ACRYLIC LOGO. INTERNALLY ILLUMINATED.

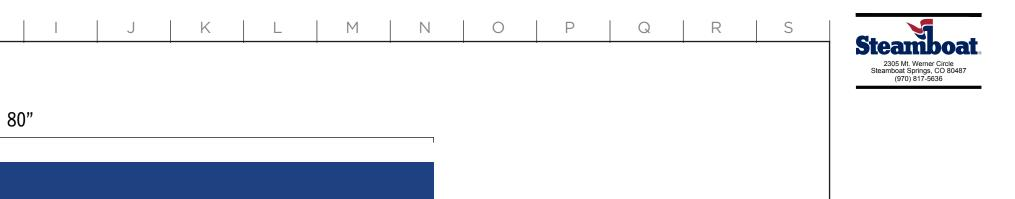


MASTER SIGN PLAN SPECIFICATION DRAWINGS

D-56

13

23.5"



SPECIFICATIONS

Future allowance - Any future designs shall meet all standards mentioned in section 508 of the Steamboat Springs City Sign Code.

W-33: Steamboat Sports Sheraton Wall Sign - South Elevation (Secondary)

Current Signs: N/A - Future Sign Allowance Maximum Allowance: See code comparison

Additional Details: Design and placement are subject to change.

Represents scale of maximum sign area - Secondary

D-57

MASTER SIGN PLAN **SPECIFICATION DRAWINGS**

Sign Code Master Plan Linear Feet Allowance Allowance Primary 86 40 20 Secondary 31 6 20

Code Comparison - Max. Sign Area

13

36"

63.5"

SPECIFICATIONS

2" aluminum cabinet with brushed pewter face and black painted border.

1" dimensional logo, painted PMS brand colors.

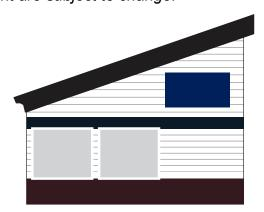
W-34: Steamboat Sports Torian Wall Sign - East Elevation (Secondary)

Current Signs: As Shown

19.75"

Maximum Allowance: See code comparison

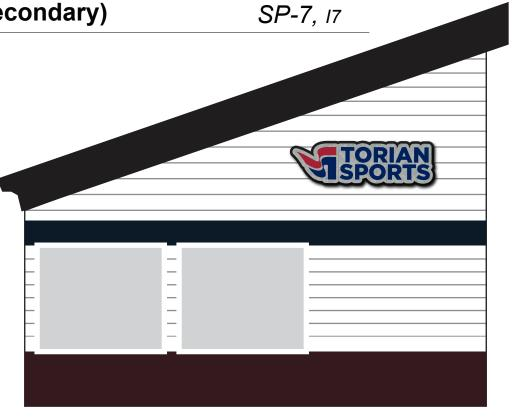
Additional Details: Design and placement are subject to change.




Code	e Com	parison -	Max.	Sign	Area

		_	
	Linear Feet	Sign Code	Master Plan
	Linearrect	Allowance	Allowance
Primary	67	40	20
Secondary	20	4	10

Represents scale of maximum sign area - Secondary



MASTER SIGN PLAN **SPECIFICATION DRAWINGS**



Represents scale of maximum sign area - Primary

SP-7, J7

	Linear Feet	Sign Code Allowance	Master Plan Allowance
Primary	67	40	25
Secondary	20	4	10

W-35: Steamboat Sports Torian Wall Sign - South Elevation (Primary)

Current Signs: As Shown

19.75"

13

Maximum Allowance: See code comparison

Additional Details: Design and placement are subject to change.

SPECIFICATIONS


2" aluminum cabinet with brushed pewter face and black painted border.

1" dimensional logo, painted PMS brand colors.

ISSUE DATE: 03/19/2025

RAWN: CA REVIEWED:

MASTER SIGN PLAN SPECIFICATION DRAWINGS



Code Comparison - Max. Sign Area Sign Code Allowance Linear Feet Allowance Primary 35 35 30 Secondary 42 8 12

SP-7, J7

SPECIFICATIONS

Future allowance - Any future designs shall meet all standards mentioned in section 508 of the Steamboat Springs City Sign Code.

W-36: Future Tenant Wall Sign - South Elevation (Secondary)

Current Signs: N/A - Future Allowance Maximum Allowance: See code comparison

24"

13

Additional Details: Design and placement are subject to change. Illumination possible



Represents scale of maximum sign area - Secondary

D-60

MASTER SIGN PLAN **SPECIFICATION DRAWINGS**



Steamboat

2305 Mt. Werner Circle
Steamboat Springs, CO 80487
(970) 817-5636

MASTER SIGN PLAN

96"

STEAMBOAT SPORTS

SKI CORRAL STORAGE

SPECIFICATIONS

PRINTED
SELF-ADHESIVE
VINYL GRAPHICS
ON 6MM
ALUMINUM
COMPOSITE

W-38: Ski Corral Storage Wall Sign (Primary) SP-4, M7

Current Signs: As Shown

Maximum Allowance: See code comparison

0

Additional Details: Design and placement are subject to change



Represents scale of maximum sign area - Primary

Code Companson - Max. Sign Area				
·	Linear Feet	Sign Code	Master Plan	
	Linearrect	Allowance	Allowance	
Primary	52	40	10	

Secondary



ISSUE DATE: 03/19/2025

DRAWN: CA REVIEWED:

MASTER SIGN PLAN SPECIFICATIONS DRAWINGS

D-62

1 N O P Q R S I

Steamboat
2305 Mt. Werner Circle
Steamboat Springs, CO 80487
(970) 817-5636

MASTER SIGN PLAN

96"

8" THE STEAMBOAT

STORAGE AT GONDOLA SQUARE

SPECIFICATIONS

PRINTED
SELF-ADHESIVE
VINYL GRAPHICS
ON 6MM
ALUMINUM
COMPOSITE

W-37: Ski Corral Storage Wall Sign (Primary) SP-4, L7

Current Signs: As Shown

Maximum Allowance: See code comparison

GRAND

Additional Details:




10

12

13

Represents scale of maximum sign area - Primary

Code Comparison - Max. Sign Area				
	Linear Feet	Sign Code	Master Plan	
		Allowance	Allowance	
Primary	52	40	10	
Secondary	0	0	0	



ISSUE DATE: 03/19/2025


DRAWN: CA REVIEWED:

MASTER SIGN PLAN SPECIFICATIONS DRAWINGS

D-63

B C D E F G H I J K L M N O P Q R

48"



SPECIFICATIONS

PRINTED SELF-ADHSEIVE VINYL GRAPHICS ON 6MM ALUMINUM COMPOSITE, MOUNTED TO CONCRETE WALL WITH CONCRETE **ANCHORS**

W-38: Parking Rates - Ski Time Square Parking (Primary)

Current Signs: As Shown

36"

Maximum Allowance: See code comparison


Additional Details: Design and placement are subject to change

Code Comparison - Max .Sign Area				
	Linear Feet	Sign Code Allowance	Master Plan Allowance	
Primary	254	40	40	
Secondary	122	15	15	

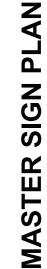


SP-8, 07

Represents scale of maximum sign area - Primary



MASTER SIGN PLAN SPECIFICATIONS



Allowance

16

16



W-39 & 40: Happy Camp Wall Sign (Primary & Secondary) SP-6, H4, K4

Current Signs: N/A - Future Allowance
Maximum Allowance: See code comparison

13

48"

Additional Details: Graphics and placement are subject to change.

SPECIFICATIONS

Future allowance - Any future designs shall meet all standards mentioned in section 508 of the Steamboat Springs City Sign Code.



D-65

MASTER SIGN PLAN SPECIFICATION DRAWINGS

68.5"



Code Comparison - Max. Sign Area Linear Feet Allowance Primary 24 24 16 Secondary 4.5 4.5

36"



W-41 & W-42: Skate Trailer Wall Signs (Primary & Secondary) SP-6, H4, K4

Current Signs: As Shown

13

Maximum Allowance: See code comparison

Additional Details: Graphics and placement are subject to change.



Represents scale of maximum sign area - Primary & Secondary

SPECIFICATIONS

PRINTED SELF-ADHSEIVE VINYL GRAPHICS ON 6MM ALUMINUM COMPOSITE,

MASTER SIGN PLAN SPECIFICATION DRAWINGS

32.5"







PR-1,2,3: Creek Side Projecting Signs

SP-4, Q12, R11

Current Sign: As shown

Maximum Allowance: See code comparison

Additional Details: Design and placement are subject to change.

Represents scale of maximum sign area

Code	Comparisor	ı - Max.	Sign	Area

	Sign Code Allowance	Master Plan Allowance
Projecting	9	6

10

11

12

13

D-67

MASTER SIGN PLAN SPECIFICATION DRAWINGS

96"

MOUNTAIN ACCESS 3

SPECIFICATIONS

3" DEEP ALUMINUM **CABINET WITH DIMENSIONAL LOGOS AND LETTERS**

PR-4: Steamboat Square Wayfinding

SP-6, P9

Current Sign: As shown

Maximum Allowance: See code comparison

Additional Details: Design and placement are subject to change.

96"

TRANSIT CENTER



SIDE A

TICKET OFFICE



SIDE B

PR-5: Steamboat Square Wayfinding

SP-4, M7

Current Sign: As shown

Maximum Allowance: See code comparison

Additional Details: Design and placement are subject to change.

Coae	Code Comparison - Max. Sign Area				
		Sign Code	Master Plan		
		Allowance	Allowance		
Primary		9	7		



Represents scale of maximum sign area



Represents scale of maximum sign area

MASTER SIGN PLAN SPECIFICATION DRAWINGS

MASTER SIGN PLAN

D-68

9.25"

10

WEST ELEVATION

95.5"

Represents scale of maximum sign area





SP-3, H7 & G7

Code Comparison - Max. Sign Area Allowance Allowance Primary 15

NORTH ELEVATION

PR-6 & 7: Ticket Offfice Entrance Signs

Current Sign: As shown

Maximum Allowance: 2 projecting signs


See code comparison

Additional Details: Design and placement are subject to change.

SPECIFICATIONS

2" DEEP ALUMINUM CONSTRUCTED REVERSE-PAN CHANNEL LETTERS, NON-ILLUMINATED WITH GALVANIZED FINISH.

LETTERS FASTENED TO METAL FRAME AND HUNG FROM CANOPY.





WEST ELEVATION

NORTH ELEVATION

MASTER SIGN PLAN SPECIFICATION DRAWINGS

D-69

13

12

3

5

6

9

10

11

19"

48"

Code Comparison - Max. Sign Area Sign Code Master Plan Allowance **Primary**

The Steamboat Store Side A

The Steamboat Store

PR-8: The Steamboat Store Projecting Sign - North Elevation

SP-5, N2

Side B

Current Signs: As Shown

Additional Details: Design and placement are subject to change.

Maximum Allowance: See code comparison



SPECIFICATIONS

2" BEETLE KILL PINE WITH NATURAL FINISH STAIN.

1/2" DIMENSIONAL ACRYLIC LOGO.

MOUNTED TO WALL USING TAPCON CONCRETE ANCHORS.



13.625"



Represents scale of maximum sign area

MASTER SIGN PLAN SPECIFICATION DRAWINGS

11

12

13



MASTER SIGN PLAN

SUE DATE: 03/19/2025

RAWN: CA REVIEWED:

MASTER SIGN PLAN SPECIFICATION DRAWINGS

12

13

MASTER SIGN PLAN

MASTER SIGN PLAN SPECIFICATION DRAWINGS

12

13

MASTER SIGN PLAN

MASTER SIGN PLAN **SPECIFICATION DRAWINGS**

12

13

MASTER SIGN PLAN


MASTER SIGN PLAN **SPECIFICATION DRAWINGS**

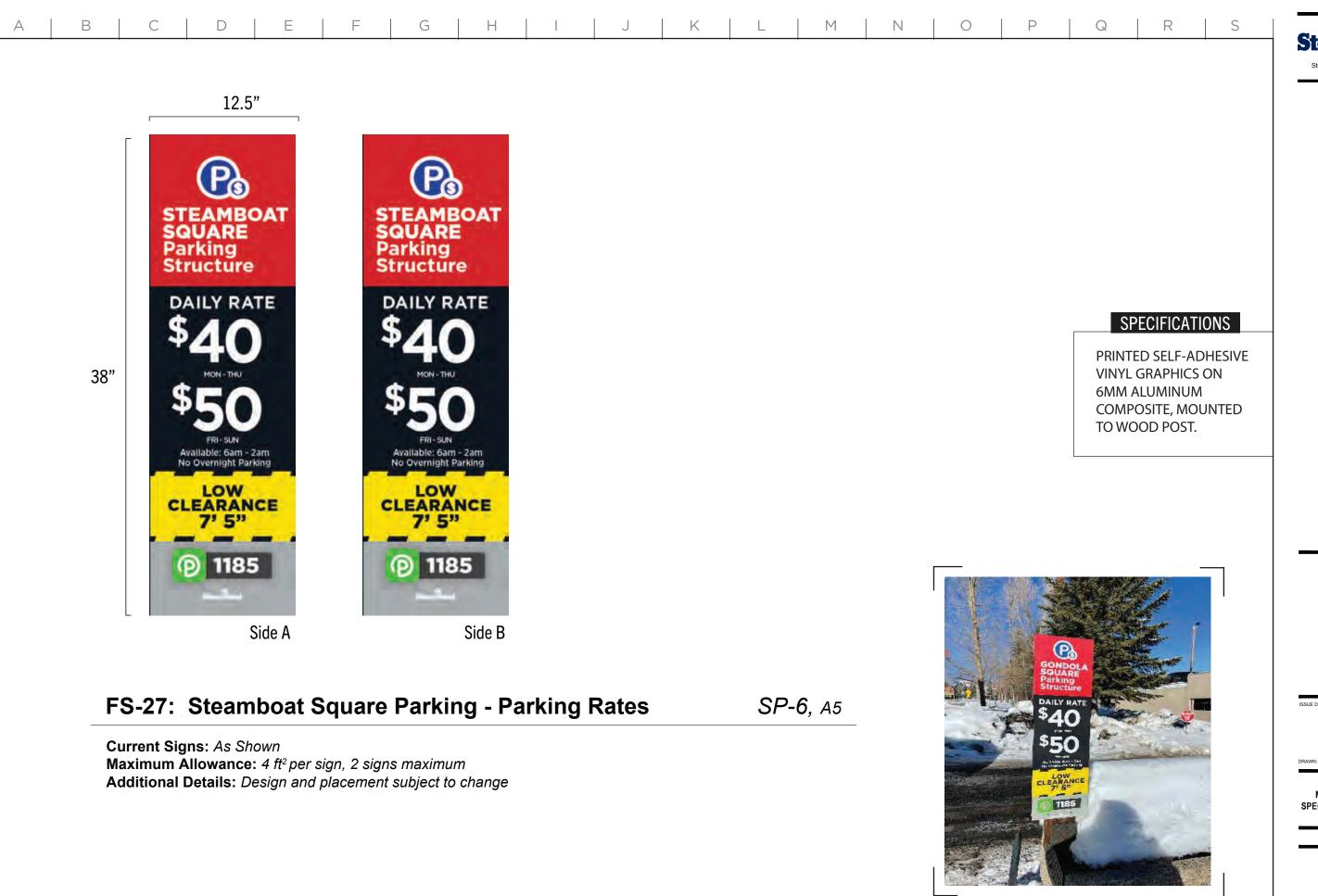






SPECIFICATION DRAWINGS






2305 Mt. Werner Circle Steamboat Springs, CO 80487 (970) 817-5636

MASTER SIGN PLAN

MASTER SIGN PLAN **SPECIFICATION DRAWINGS**



48"

A Special Thanks to **OUR PARTNERS** RIVIAN ATHLETIC SAPPHIRE TURTLEBOX DAKINE THE NORTH FACE KORBEL. ShipSkis **Smartwool** HEIN2 SMITH BEATBOX GoPro YETI **Spot**

SPECIFICATIONS

3mm aluminum composite with printed vinyl graphics. Mounted to a wood structure with spacers and mechanical fastners.



82"

FS-37: Partnership Board

Current Sign: As shown Maximum Allowance: 30 ft²

Additional Details: Graphics and placement are subject to change.

SP2, 03

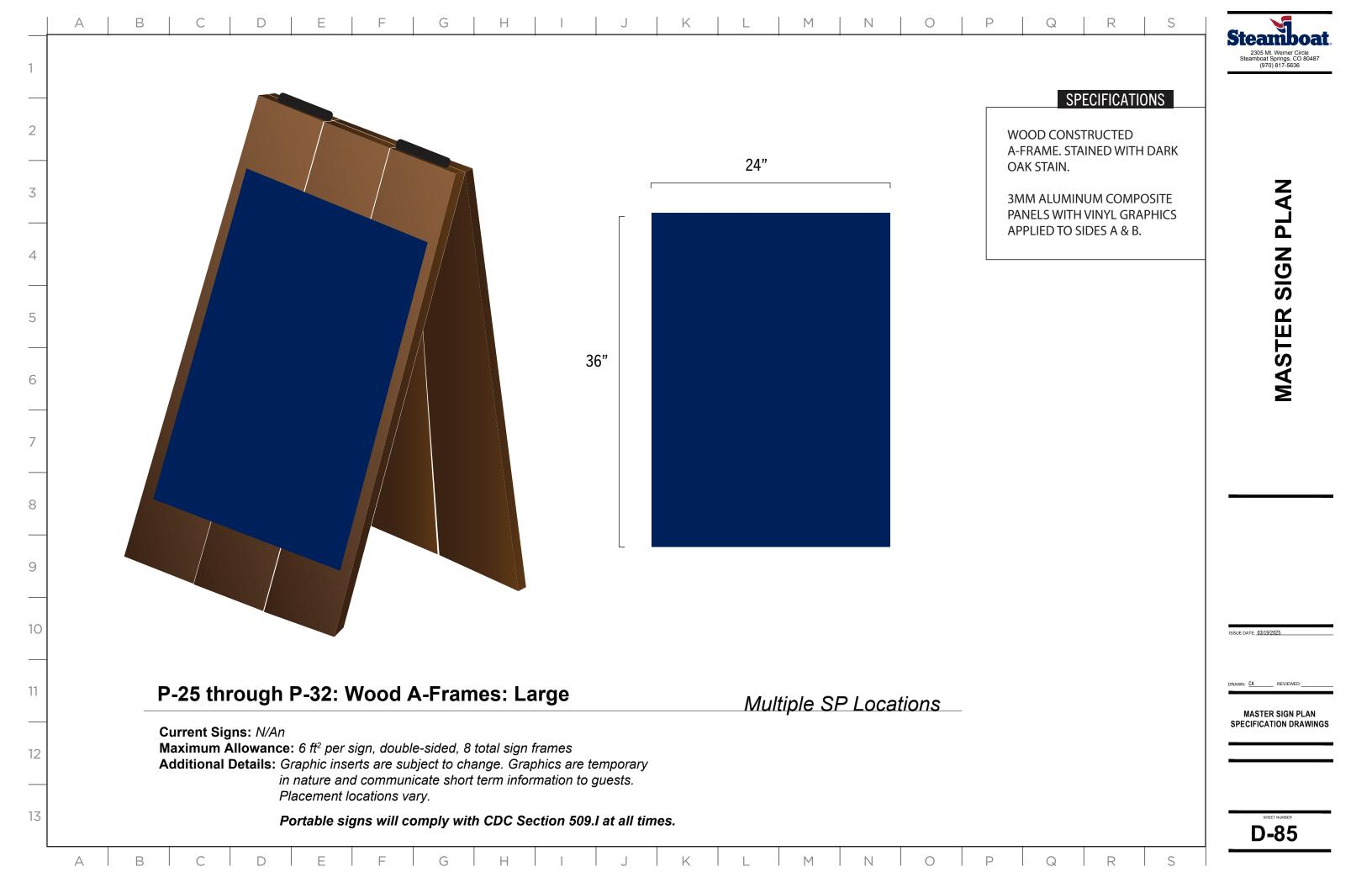
MASTER SIGN PLAN **SPECIFICATION DRAWINGS**

12

13




SPECIFICATION DRAWINGS





MASTER SIGN PLAN **SPECIFICATION DRAWINGS**



2305 Mt. Werner Circle Steamboat Springs, CO 80487 (970) 817-5636

MASTER SIGN PLAN

MASTER SIGN PLAN **SPECIFICATION DRAWINGS**





FLAME ROASTED



SPECIFICATIONS

CARVED HIGH-DENSITY URETHANE FOAM. PAINTED WITH CUSTOM GRAPHICS.

*FF-1: 505 SW Salsa Jar

SP-4, Q6

Current Signs: As Shown

72"

Maximum Allowance: 5 total free-form signs

Additional Details: Graphics and placement subject to change.

*Incresased allowance approved through Major Adjustment.

D-92

MASTER SIGN PLAN SPECIFICATION DRAWINGS

48"

SPECIFICATIONS

PRINTED SELF-ADHESIVE VINYL GRAPHICS ON **GONDOLA CABIN**



*FF-2: Jack Daniels Gondola Cabin

SP-4, P5

Current Signs: As Shown

72"

Maximum Allowance: 5 total free-form signs

Additional Details: Graphics and placement subject to change.

*Incresased allowance approved through Major Adjustment.

MASTER SIGN PLAN **SPECIFICATION DRAWINGS**


D-93

MASTER SIGN PLAN



2305 Mt. Werner Circle Steamboat Springs, CO 80487 (970) 817-5636

MASTER SIGN PLANMajor Adustment Request



*FF-4: Honey Stinger Gondola Cabin Wrap

Current Signs: As Shown

13

Maximum Allowance: 5 total free-form signs

Additional Details: Graphics and placement subject to change.

*Incresased allowance approved through Major Adjustment.

SPECIFICATIONS

VINYL GRAPHICS ON GONDOLA CABIN.

D-95

MASTER SIGN PLAN

MAJOR ADJUSTMENT REQUEST

SP-4, J11

13

MASTER SIGN PLANMajor Adustment Request

MASTER SIGN PLAN
MAJOR ADJUSTMENT REQUEST

2305 Mt. Werner Circle Steamboat Springs, CO 80487 (970) 817-5636

SPECIFICATION DRAWINGS

